



# LOWBOY, 55 TON 55LB113031





# LOWBOY, 55 TON 3 AXLE, DETACHABLE NON GROUND BEARING, MAXIMUM PAYLOAD 110,000 LBS



## LOWBOY, 55 TON

# **FEATURES & BENEFITS**




### **MULTI POSITION RIDE HEIGHT**



Multi Position Ride Height options. Makes adjustments for various 5th wheel heights easy and allows for larger ground clearance or lower deck height.

#### **STEMCO WHEEL WARRANTY**



5 year wheel end warranty. Guardian wheel seals, Pro-Torq spindle nuts and Sentinel hub caps.

#### LIGHTING SYSTEM



All Lighting is LED and mounted in rubber grommets to DOT standards.

#### AIR BAGS




30K pound rated large diameter air bags are standard. This allows for lower operating pressure and higher capacity when needed.

# WARRANTY

Globe Trailer's 10 year structural warranty on all lowboys is the best in the industry. Most competitors offer only a 5 year warranty. This shows how committed Globe Trailers is to it's customers.

#### **AIR TRANSITION RAMPS**



The Air Transition Ramps are recessed in the trailer deck and can quickly be activated to allow loading onto the upper deck.

#### **GOOSENECK FENDERS**



The fenders are in place to help protect the load from flying debris that a truck may create.



Color coded air hoses allow for easy trouble shooting and maintenance.

#### STINGER



The Stinger Assembly increases the wheel base of the trailer when attached to the rear trailer frame. The Stinger Assembly is used for heavy hauling situations where regulations and specific axle loads must be adhered.

## **DECKING OPTIONS**



Oak: Standard. Apitong: Best strength to weight ratios of natural woods. Rumber: Composite which is impervious to fluids, mud, oil and UV rays.

#### **OPTIONAL FLIP BOX**



Flip box length options are available to achieve longer swing clearances when needed for longer truck frames or when coupling to single or multi-axle jeeps.



Globe Trailers can powder coat to the color of your choice.

## LOWBOY, 55 TON

# **FEATURES & BENEFITS**



## HIGH QUALITY STEEL




Constructed with T-1 100K PSI yield strength Steel. The High Tensile Steel ensures the designed camber is retained, and allows for a longer product service life.

#### **HEAVY DUTY FRONT OUTRIGGERS**




Globe Trailers fabricated heavy duty pullout front outriggers provide added strength which is needed to accommodate the initial force when loading equipment. The outrigger is held in position with a spring loaded locking pin.

## V-STYLE GUIDE



V-Style guide with front tapered beams helps position the gooseneck locking pin, which makes hooking up to a Globe Trailer fast and easy. The locking pin guide rim helps prevent the gooseneck locking pin from coming loose in transit.

#### **12" CROSS MEMBER SPACING**



Standard 12" stubbed cross member spacing produces added strength to the trailer and also less stress on the decking, leading to a longer life of the decking material.


ance

ent

rmance

ather

#### **CENTRALLY LOCATED FITTINGS**



Air, electric and hydraulic (when applicable) fittings are all centrally located at the base of the gooseneck inside a bolster. This makes for quick and easy connect and disconnect. The fittings are protected from possible contact with equipment being loaded or unloaded.

## ADDED SECURITY



Globe Trailers air lock with safety bar and spring extended pin ensures that the gooseneck locking pin will remain secured even if air pressure is lost.

#### POLYURETHANE VS RUBBER BUSHING



| Reduced Maintenance              | Increased Mainten      |
|----------------------------------|------------------------|
| Increased Trailer Lifetime       | Needs Replacem         |
| Increased Trailer Performance Re | Reduces Trailer Perfor |
| Weather Resistant                | Damaged from We        |

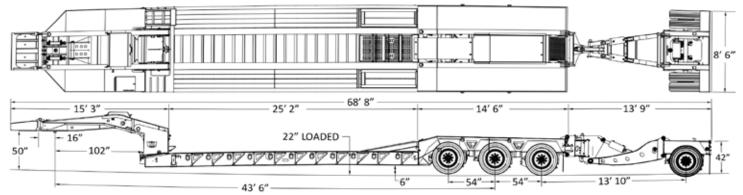


All Globe Trailers are 100% powder coat finished. The entire process takes place at Globe's manufacturing facility. This eliminates the possibility of contamination occurring in transit between process phases. The process starts with sandblasting the trailer to near white, preheating the trailer steel in a dedicated, gas fired oven to optimum bonding temperature and applying an electrostatically charged zinc rich primer. The trailer then goes back in the oven to allow the primer to bond. After the primer has bonded, a top coat chosen from one of Globe Trailers' 188 color options is applied before once more going back in the oven to cure. The result is a durable, easily cleaned finish that protects the trailer from corrosion and ensures a long service life.





# LOWBOY, 55 TON 55LB113031



## Trailer Model: GTBN553-53-25-HGG Weight: Apx. \_\_\_\_\_ ± lbs

| Overall Length                            | Overall Width  | rall Width Gooseneck Lower Deck<br>Length Length |  | -     | Lower Deck<br>Height              |                             | Rear De              | ck Length                  | Rear Deck<br>Height | Ground<br>Clearance |  |
|---|--|--|--|-------|-----------------------------------|-----------------------------|----------------------|----------------------------|---------------------|---------------------|--|
| 68' 8"                                    | 8' 6"  | 8' 6" 12' 7"                                     |  | i' 2" | 22" loaded                        |                             | 15' 3"               |                            | 42″                 | 6″                  |  |
| Main Deck                                 |  |  |  |       | Axles, Suspension, & Running Gear |                             |                      |                            |                     |                     |  |
| Main Beam                                 | 16" T-1 St   | 16" T-1 Steel                                    |  |       |                                   | # of Axles                  |                      | 3                          |                     |                     |  |
| Centers                                   | 40" Stand  | 40" Standard                                     |  |       |                                   | Axle Spaci                  | ng                   | 54"                        |                     |                     |  |
| Side Rails                                | 16″ T-1 St   | 16" T-1 Steel                                    |  |       |                                   | Axle Capa                   | city                 | 25,000 lbs                 |                     |                     |  |
| Crossmembers                              | 10" & 4"   | 10" & 4" Spacing 12"                             |  |       |                                   | Brakes                      |                      | 16 ½" x 7" - 25K           |                     |                     |  |
| Outriggers                                | Full Heigh   | Full Height Removable                            |  |       |                                   | Axle 1                      |                      | Fixed Type 30/30 ABS       |                     |                     |  |
| # of D-Rings                              | # of D-Rings 11 each side                                      |  |  |       |                                   | Axle 2                      |                      | Fixed Type 30/30 ABS       |                     |                     |  |
| Front Ramps                               | Wood Fille   | Wood Filled, Spring Asst                         |  |       |                                   | Axle 3                      |                      | Super Lift Type 30 Non-ABS |                     |                     |  |
| Concentrated Load 110,000 lbs in 12'      |  |  |  |       |                                   | Air Ride Suspension - 25K   |                      |                            |                     |                     |  |
| Rear Deck                                 |  |  |  |       |                                   | Manual Dump, Air Ride Adj.  |                      |                            |                     |                     |  |
| Riser                                     | 90° w/6' A   | 90° w/6' Air Transition Ramps                    |  |       |                                   | Gooseneck                   |                      |                            |                     |                     |  |
| Rear Well Style                           | Boom & B   | Boom & Bucket Well                               |  |       |                                   | King Pin St                 | vle                  | Removable                  |                     |                     |  |
| # of D-Rings                              | 2 each sid   | 2 each side                                      |  |       |                                   |                             | King Pin Setting 16" |                            |                     |                     |  |
| Set up for hydra                          | Set up for hydraulic powered flip axle with Hydraulic Stinger. |  |  |       |                                   | Swing Clearance 102"        |                      |                            |                     |                     |  |
| Decking/Flooring                          |  |  |  |       |                                   | 5th Wheel Height 50"        |                      |                            |                     |                     |  |
| Main Decking                              | 1.75″, Api   | 1.75", Apitong - Open Center                     |  |       |                                   |                             | пеідії               | 2"                         |                     |                     |  |
| Wheel Covers                              | Steel Cove   | Steel Covered D-Plate                            |  |       |                                   | King Pin                    |                      |                            |                     |                     |  |
| Well Decking                              | Removabl   | Removable D-Plate - Full Length                  |  |       |                                   | Ride Height 5 - Position    |                      |                            |                     |                     |  |
| Electrical                                |  |  |  |       |                                   | Diamond Plate Steel Fenders |                      |                            |                     |                     |  |
| Lights                                    | LED Plus 2   | LED Plus 2 - Rear Strobes                        |  |       |                                   | 36" Flip Box & Set Up       |                      |                            |                     |                     |  |
| Connector                                 | 7 Way Cor  | 7 Way Connector                                  |  |       |                                   | Finish                      |                      |                            |                     |                     |  |
| Additional                                | 2 - 360° St  | 2 - 360° Strobes Removable                       |  |       |                                   | Sandblast & Powder Coat     |                      |                            |                     |                     |  |
| Tires & Rims                              |  |  |  |       | Mud Flaps & Reflective Tape       |                             |                      |                            |                     |                     |  |
| Tires                                     | 275/70R ×  | 275/70R x 22.5 "H"                               |  |       |                                   | Flag Holders                |                      |                            |                     |                     |  |
| Rims 8.25 x 22.5 Hub Piloted All Aluminum |  |  |  |       |                                   | Dealer:                     |                      |                            |                     |                     |  |
|   | Hydr   | aulics   |  |       |                                   |                             |                      |                            |                     |                     |  |
| Wet Line Kit - Wing Nut Connection        |  |  |  |       |                                   |                             |                      |                            |                     |                     |  |
|   | 11 HP Ho   | onda - Gas                                       |  |       |                                   |                             |                      |                            |                     |                     |  |