









PRD: 00542709 A.1



LOWBOY, 35 TON 2 AXLE, DETACHABLE NON GROUND BEARING,

MAXIMUM PAYLOAD 70,000 LBS



FEATURES & BENEFITS



HIGH QUALITY STEEL



Constructed with T-1 100K PSI yield strength Steel. The High Tensile Steel ensures the designed camber is retained, and allows for a longer product service life.

AIR BAGS



30K pound rated large diameter air bags are standard. This allows for lower operating pressure and higher capacity when needed.

CENTRALLY LOCATED FITTINGS



Air, electric and hydraulic (when applicable) fittings are all centrally located at the base of the gooseneck inside a bolster. This makes for quick and easy connect and disconnect. The fittings are protected from possible contact with equipment being loaded or unloaded.

COLOR CODED HOSES



Color coded air hoses allow for easy trouble shooting and maintenance.

WOOD FILLED FRONT RAMPS



Wood filled, adjustable, spring loaded Low angle paver ramps for easy loading onto the main deck.

LIGHTING SYSTEM




All Lighting is LED and mounted in rubber grommets to DOT standards.

COLOR OPTIONS



Globe Trailers can powder coat to the color of your choice.

ADDED SECURITY




Globe Trailers air lock with safety bar and spring extended pin ensures that the gooseneck locking pin will remain secured even if air pressure is lost.

22" DECK HEIGHT



With a standard deck height of 22", Globe Trailers have lower overall height, which allows taller loads to be hauled.

STEMCO WHEEL WARRANTY




5 year wheel end warranty. Guardian wheel seals, Pro-Torq spindle nuts and Sentinel hub caps.

FEATURES & BENEFITS



12" CROSS MEMBER SPACING



Standard 12" stubbed cross member spacing produces added strength to the trailer and also less stress on the decking, leading to a longer life of the decking material.

MULTI POSITION RIDE HEIGHT



Multi Position Ride Height options.

Makes adjustments for various 5th
wheel heights easy and allows for
larger ground clearance or lower deck
height.

DECKING OPTIONS



Oak: Standard.

Apitong: Best strength to weight ratios of natural woods.

Rumber: Composite which is impervious to fluids, mud, oil and UV rays.

V-STYLE GUIDE



V-Style guide with front tapered beams helps position the gooseneck locking pin, which makes hooking up to a Globe Trailer fast and easy. The locking pin guide rim helps prevent the gooseneck locking pin from coming loose in transit.

WARRANTY



Globe Trailer's 10 year structural warranty on all lowboys is the best in the industry. Most competitors offer only a 5 year warranty. This shows how committed Globe Trailers is to it's customers.

HEAVY DUTY FRONT OUTRIGGERS



Globe Trailers fabricated heavy duty pullout front outriggers provide added strength which is needed to accommodate the initial force when loading equipment. The outrigger is held in position with a spring loaded locking pin.

POLYURETHANE VS RUBBER BUSHING



Reduced Maintenance	Increased Maintenance
Increased Trailer Lifetime	Needs Replacement
Increased Trailer Performance	Reduces Trailer Performance
Weather Resistant	Damaged from Weather



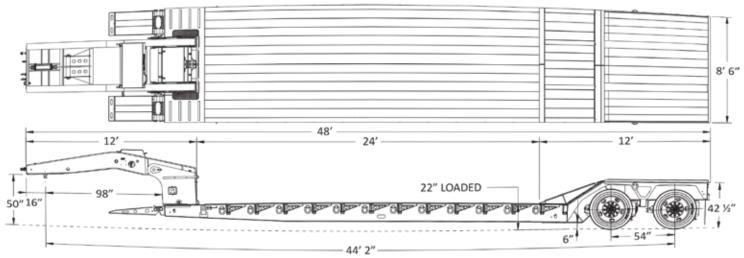
All Globe Trailers are 100% powder coat finished. The entire process takes place at Globe's manufacturing facility. This eliminates the possibility of contamination occurring in transit between process phases. The process starts with sandblasting the trailer to near white, preheating the trailer steel in a dedicated, gas fired oven to optimum bonding temperature and applying an electrostatically charged zinc rich primer. The trailer then goes back in the oven to allow the primer to bond. After the primer has bonded, a top coat chosen from one of Globe Trailers' 188 color options is applied before once more going back in the oven to cure. The result is a durable, easily cleaned finish that protects the trailer from corrosion and ensures a long service life.





LOWBOY, 35 TON

35LB542709



Trailer Model: GTBN352-49-24-GG Weight Apx. _____ lbs

Overall Length	Overall Width	Gooseneck Length	Lower Deck Length	Lower Deck Height	Rear Deck Length	Rear Deck Height	Ground Clearance
48′	8′ 6″	12'	24'	22" loaded	12'	42 ½"	6"

	Main Deck			
Main Beam	16" T-1 Steel			
Centers	40" Standard			
Side Rails	16" T-1 Steel			
Crossmembers	10" & 4"			
Spacing	12"			
Outriggers	15 Each Side			
# Of D-Rings	12 Each Side			
Front Ramps	Wood Filled, 22" x 41"			
Concentrated Load	70,000 lbs in 12'			
Rear Deck				
Riser	(3:1) 18° Slope on Transition			
Rear Well Style	Wood Filled Center ¼" Raised			
# of D-Rings	1 Each Side			
Decking/Flooring				
Main Decking	1.75" (Apitong Full Width)			
Wheel Covers	Apitong Covered			
Well Decking	Apitong			
Electrical				
Lights	LED Plus 2 - Rear Strobes			
Connector	7 Way Connector			
Hydraulics				
Wet Line Kit - Wing Nut Connection				
13 HP Honda - Gas				
Tires & Rims				
Tires	255/70R x 22.5 "H"			
Rims	8.25 x 22.5 Hub Piloted Steel			

# of Axles	2		
Axle Spacing	54"		
Axle Capacity	25,000lbs		
Brakes	16 ½" x 7" - 25K		
ABS	2S1M		
Axle 1	Fixed Type 30/30 Non-ABS		
Axle 2	Fixed Type 30/30 ABS		
Air Ride Suspension - 25K, Auto Dump			
Gooseneck			
King Pin Style	Fixed		
King Pin Setting	16"		
Swing Clearance	98"		
5th Wheel Height	50"		
King Pin	2"		
Ride Height	5-Position		
Finish			
Sandblast & Powder Coat			
Mud Flaps & Reflective Tape			
Flag Holders			
Dealess			

Axles, Suspension, & Running Gear