





# SLIDING AXLE, 55TON 55SA258636



PRD: 00258636 A.1

# **SLIDING AXLE SUSPENSION**



3 AXLE, FIXED NECK,
MAXIMUM PAYLOAD 110,000 LBS



### **FEATURES & BENEFITS**



#### **WINCH SYSTEM**



Available options for 10-45K lb hydraulic winch system. Mounted front and center of the upper deck. Standard cable length of 85' with shackle. Cable length options are available.

#### **DECKING OPTIONS**




Oak: Standard.

Apitong: Best strength to weight ratios of natural woods.

Rumber: Composite which is impervious to fluids, mud, oil and UV rays.

#### **AIR BAGS**



30,000 pound rated large diameter air bags are standard. This allows for lower operating pressure and higher capacity when needed.

#### **SLIDING AXLE**



Will handle heavy loads with a super low angle while maintaining superior stability during loading and unloading.

#### **KEY HOLES FOR TIE DOWNS**



Single slotted key holes gives you more tie-down angles for securing load.

#### **STEMCO WHEEL WARRANTY**



5 year wheel end warranty. Guardian wheel seals, Pro-Torq spindle nuts and Sentinel hub caps

#### **STORAGE COMPARTMENT**




Flush mounted compartments to store your loose items.

#### **HIGH QUALITY STEEL**



Constructed with T-1 100K PSI yield strength Steel. The High Tensile Steel ensures the designed camber is retained, and allows for a longer product service life.

#### **HYDRAULIC CONTROLS**



Controls located on the driver side of the upper deck.

#### **CONNECTIONS**



The front side of the neck offers easy access for connections like hydraulics, electrical and air lines.

#### **COLOR OPTIONS**



Globe Trailers can powder coat to the color of your choice

### **FEATURES & BENEFITS**



#### **HEAD RACK OPTION**



Optional detachable steel bulkhead, 48" high with optional work lights.

#### **PONY MOTOR**



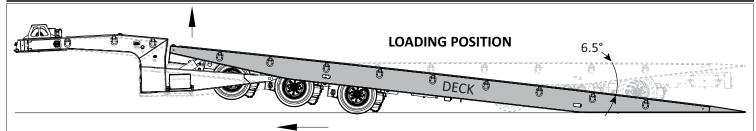
Gasoline 25 HP Pony Motor provides hydraulic operation when disconnected from the trucks wet line. Unit is self contained under the neck.

#### **WHEEL OPTIONS**

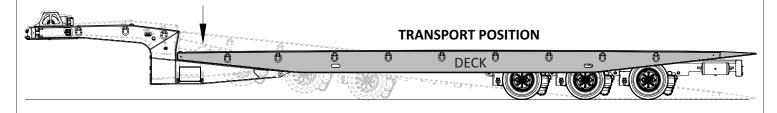


All Globe trailers come with standard HUB piloted disc wheels. Wheels are also available in all Aluminum or Outer Aluminum.

#### **LOADING AND RETRACTED AXLE POSITION**



The axles travel forward and allow the deck to rise and allow for a very low 6.5 degree load position.



The axles are retracted to the rear of the trailer and locked into the transport position.

#### **POLYURETHANE VS RUBBER BUSHING**



Reduced Maintenance	Increased Maintenance	
Increased Trailer Lifetime	Needs Replacement	
Increased Trailer Performance	Reduces Trailer Performance	
Weather Resistant	Damaged from Weather	




All Globe Trailers are 100% powder coat finished. The entire process takes place at Globe's manufacturing facility. This eliminates the possibility of contamination occurring in transit between process phases. The process starts with sandblasting the trailer to near white, preheating the trailer steel in a dedicated, gas fired oven to optimum bonding temperature and applying an electrostatically charged zinc rich primer. The trailer then goes back in the oven to allow the primer to bond. After the primer has bonded, a top coat chosen from one of Globe Trailers' 188 color options is applied before once more going back in the oven to cure. The result is a durable, easily cleaned finish that protects the trailer from corrosion and ensures a long service life.





## **SLIDING AXLE, 55TON**

55SA258636



Trailer #	Model	Weight	A Overall Length	B Lower Deck Length	C Wheel Base	D Lower Deck Height	E Ground Clearance	Overall Width
455G-41	GTSA553-41-31	Apx. 16,820 ± lbs	41' (492")	31' (372")	32′ 6″ (390″)	37 ½"	12 ½"	
455G-48	GTSA553-48-38	Apx. 18,575 ± lbs	48' (576")	38' (456")	39' 9" (474")	36"	11 ½"	8′ 6″
455G-50CA	GTSA553-50-40	Apx. 23,010 ± lbs	50' (600")	40' (480")	42' 2" (506")	37"	11 ¾"	8 6
455G-53	GTSA553-53-43	Apx. 24,485 ± lbs	53' (636")	43' (516")	44' 9" (534")	37	11 74	

Main Deck			
Main Frame	100,000 PSI Yield		
Center	40" apx.		
Crossmembers	3" Junior I-Beam on 8" Centers		
Tie Downs	D-Rings, Chain Slots, Stake Pockets (optional)		
Tool Boxes	Twin Side Mounted in Upper Deck with Lockable Doors.		
Decking	1 %" Apitong		
Load Angle: 6.5	Load Angle : 6.5° Dump Angle : 15°		
	Electrical		
Lights	LED Plus 2 - Rear Strobes		
Connector			
Additional Options			
Ele	ectric Winch / Hydraulic Winch 10K-45K lbs		
	Apitong, Oak Decking or Rumber Decking		
	Head Rack, 36/48"		
Dock Levelers			
Oil Field Rollers			
Full Funct	ion remote control for Hydraulic and air functions.		
25 HP Back up Pony Motor /			
25 HP Engine Mounted Over Winch with Cover			
Aluminum Rims			
Decal Advertising Package			
Traction Plate over approach plate			
Spare Tire & Carrier			
Undercoating Corro-guard			
Hubometer			
Halogen work Lamps			
Tire Inflation System			
	Header with bolt on Chain Rack		
Rub Rail			

1	•	•		
	# of Axles	3		
	Axle Spacing 60"			
	Axle Capacity	25,000lbs		
	Brakes	12 - ¼" x 7 ½" - 25K		
	ABS	4S2M		
	Axle 1	Fixed Type 30/30 Non-ABS		
	Axle 2	Fixed Type 30/30 ABS		
	Axle 3	Fixed Type 30/30 ABS		
	Air Ride Suspension			
	Manual Dump Valve			
	Jost Two Speed Landing Gear			
	Centralized Grease System.			
	Gooseneck			
	King Pin Style Fixed			
King Pin Setting 21" 5th Wheel Height 48"		21"		
		48"		
ļ	King Pin 2"			
	Swing Clearance	80"		
	Tires & Rims			
	Tires	235/75R X 17.5 "H"		
	Rims	6.75 X 17.5 Hub Piloted Steel		
	Hydraulics			
	Wet line to truck with quick couplers.			
	Finish			
	Sandblast & Powder Coat			
1	Flag Holders			
1				

Axles, Suspension, & Running Gear

Deal	er
------	----