









# DROP DECK, 60 TON 3 AXLE, MAXIMUM PAYLOAD 120,000 LBS



## **DROP DECK, 60 TON**

# **FEATURES & BENEFITS**




## HIGH QUALITY STEEL



strength Steel. The High Tensile Steel ensures the designed camber is retained, and allows for a longer product service life.

## **STANDARD OUTRIGGERS**



Standard removable outriggers.

#### WHEEL OPTIONS

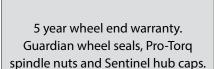


All Globe trailers come with standard HUB piloted disc wheels. Wheels are also available in all Aluminum or Outer Aluminum.


# STEMCO WHEEL WARRANTY

STEMCO

A Higher Standard of Performan



#### **12" CROSS MEMBER SPACING**



Standard 12" stubbed cross member spacing produces added strength to the trailer and also less stress on the decking, leading to a longer life of the decking material.



Oak: Standard. Apitong: Best strength to weight ratios of natural woods. Rumber: Composite which is impervious to fluids, mud, oil and UV rays.

#### **COLOR OPTIONS**



Globe Trailers can powder coat to the color of your choice

## LANDING GEAR



2 speed Landing Gear, allows for 160,000 lbs static load.

## LIGHTING SYSTEM



All Lighting is LED and mounted in rubber grommets to DOT standards.

## **DROP DECK, 60 TON**

## **FEATURES & BENEFITS**





30,000 pound rated large diameter air bags are standard. This allows for lower operating pressure and higher capacity when needed.

## COLOR CODED HOSES



Color coded air hoses allow for easy trouble shooting and maintenance.

#### POLYURETHANE VS RUBBER BUSHING






All Globe Trailers are 100% powder coat finished. The entire process takes place at Globe's manufacturing facility. This eliminates the possibility of contamination occurring in transit between process phases. The process starts with sandblasting the trailer to near white, preheating the trailer steel in a dedicated, gas fired oven to optimum bonding temperature and applying an electrostatically charged zinc rich primer. The trailer then goes back in the oven to allow the primer to bond. After the primer has bonded, a top coat chosen from one of Globe Trailers' 188 color options is applied before once more going back in the oven to cure. The result is a durable, easily cleaned finish that protects the trailer from corrosion and ensures a long service life.





# DROP DECK, 60 TON 60DP247730



## Trailer Model: GTFV603-51-40

Weight: Apx. \_\_\_\_\_ ± lbs

Overall Length	Overall Width	Gooseneck Length	Lower Deck Length	Lower Deck Heigh	nt Rear Deck Height	Ground Clearance	
50' 2"	8' 6"	10' 6"	40'	40"	43"	10 ½"	
Main Deck				Axles, Suspension, & Running Gear			
Main Beam	100 KSI flanges and webs.			# of Axles	3		
Centers	40" Standard			Axle Spacing	50"		
Side Rails	Structural Steel Channel			Axle Capacity	25,000lbs		
Crossmembers	10" & 4"			Brakes	16 1/2" x 7" - 25K		
Spacing	12"			ABS	2S1M		
D-Rings	8 Per Side			Axle 1	Fixed Type 30/30		
Outriggers	11 Per Side			Axle 2	Fixed Type 30/30		
Decking/Flooring				Axle 2	Fixed Type 30/30 ABS		
Main Decking 2" Oak				Adjustable Air Ride Suspension with Manual Dump			
Wheel Covers ¼" Solid Diamond Plate				2-Speed Landing Gear			
Well Decking Open				Gooseneck			
Electrical				King Pin Style	Fixed		
Lights	LED Plus 2 - Rear Strobes			King Pin Setting	16"		
Connector 7 Way Connector				Swing Clearance			
Tires & Rims					<u> </u>		
Tires	275/70R x 22.5 "H"			5th Wheel Height			
Rims	8.25 x 22.5 Hub Piloted Steel			King Pin	2" Heavy Duty		
	Fini	sh		Dealer:			
	Sandblast & P	owder Coat					
	Mud Flaps & Re	eflective Tape					
	Flag Ho	olders					