





HYDRAULIC TAIL, 40 TON 40HT124107



PRD: 00124107 A.1



HYDRAULIC TAIL, 40 TON 2 AXLE, MAXIMUM PAYLOAD 80,000 LBS



FEATURES & BENEFITS



HIGH QUALITY STEEL



Constructed with T-1 100K PSI yield strength Steel. The High Tensile Steel ensures the designed camber is retained, and allows for a longer product service life.

LANDING GEAR



2 speed Landing Gear, allows for 160,000 lbs static load.

HEAD RACK



Optional detachable steel bulkhead, 48" high with optional work lights.

HYDRAULIC TAIL



The Hydraulic Tail is a bi-fold that extends to allow easy loading of equipment with a very low load angle. In the transportation mode the flip under ramp folds into the beaver tail for a shorter overall trailer length.

WINCH CONTROLS



Controls Located on the driver side of the neck.

LIGHTING SYSTEM



All Lighting is LED and mounted in rubber grommets to DOT standards.

WINCH SYSTEM



Available options for 12,000 to 30,000 lb hydraulic winch system. Mounted front and center of the upper deck. Standard cable length of 85' with shackle. Cable length options are available.

HYDRAULIC RAMPS



The Hydraulic Ramps extend to allow easier loading on to the upper deck.

WHEEL OPTIONS



All Globe trailers come with standard HUB piloted disc wheels. Wheels are also available in all Aluminum or Outer Aluminum.

FEATURES & BENEFITS



AIR BAGS




30K pound rated large diameter air bags are standard. This allows for lower operating pressure and higher capacity when needed.

COLOR OPTIONS



Globe Trailers can powder coat to the color of your choice

DECKING OPTIONS



Oak: Standard.

Apitong: Best strength to weight ratios of natural woods.

Rumber: Composite which is impervious to fluids, mud, oil and UV rays.

COLOR CODED HOSES



Color coded air hoses allow for easy trouble shooting and maintenance.

STEMCO WHEEL WARRANTY



5 year wheel end warranty. Guardian wheel seals, Pro-Torq spindle nuts and Sentinel hub caps.

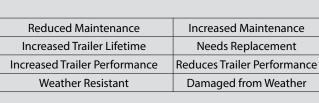
PONY MOTOR



Gasoline 10, 11 or 13 Horse Power Pony provides the hydraulic operation of the tail. Self-contained under the neck.

POLYURETHANE VS RUBBER BUSHING







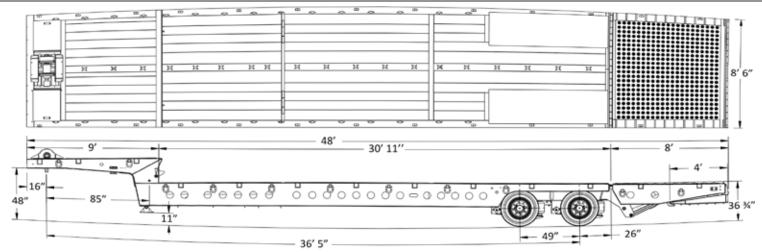
All Globe Trailers are 100% powder coat finished. The entire process takes place at Globe's manufacturing facility. This eliminates the possibility of contamination occurring in transit between process phases. The process starts with sandblasting the trailer to near white, preheating the trailer steel in a dedicated, gas fired oven to optimum bonding temperature and applying an electrostatically charged zinc rich primer. The trailer then goes back in the oven to allow the primer to bond. After the primer has bonded, a top coat chosen from one of Globe Trailers' 188 color options is applied before once more going back in the oven to cure. The result is a durable, easily cleaned finish that protects the trailer from corrosion and ensures a long service life.





HYDRAULIC TAIL, 40 TON

40HT124107



Trailer Model: GTFH402-48-31 Weight: Apx. : 21300 ± lbs

Overall Length	Overall Width	Gooseneck Length	Load well Length	Load well Height	Swing Clearance	5th Wheel Height	Hydraulic Tail	Flip Under Ramp	
48'	8' 6"	9′	30′ 11′′	36 ¾" (Loaded)	85"	48"	8'	4'	

Main Deck					
Main Beam	20" fabricated I-Beam.				
Crossmembers	10" on loadwell & 4" on neck & rear deck				
Spacing	12"				
# Of D-Rings	11 per side				
Stake Pockets	Front & Sides				
Decking/Flooring					
Main Decking	1.375" Apitong flooring				
Electrical					
Lights	LED Plus 2 - Rear Strobes				
Connector	7 Way SAE Connector				
Tires & Rims					
Tires	235/75R X 17.5 "H"				
Rims	6.75 X 17.5 Hub piloted steel				
Hydraulics					
Wet-line setup for tractor.					
27 HP Honda engine					
Finish					
Sandblast & Powder Coat					
Mud Flaps & Reflective Tape					
	Flag Holders				

Axles, Suspension, & Running Gear					
# of Axles	2				
Axle Spacing	49"				
Axle Capacity	25,000lbs				
Brakes	12 ¼ X 7 ½				
ABS	4S2M				
Axle 1	Fixed Type 30/30 ABS				
Axle 2	Fixed Type 30/30 ABS				
Air ride suspension, Dump Valve, 2-Speed landing gear					
	Gooseneck				
King Pin Style	Fixed				
King Pin Setting	16"				
Swing Clearance	85"				
5th Wheel Height	48"				
King Pin	2" heavy duty				
20,000# Winch with 85' cable					

Dealer: