





FLAT BED, 40 TON 40FB287649





FLAT BED, 40 TON 2 AXLE, MAXIMUM PAYLOAD 80,000 LBS



FEATURES & BENEFITS



HIGH QUALITY STEEL



Constructed with T-1 100K PSI yield strength Steel. The High Tensile Steel ensures the designed camber is retained, and allows for a longer product service life.

LANDING GEAR



2 speed Landing Gear, allows for 160,000 lbs static load.

AIR BAGS



30K pound rated large diameter air bags are standard. This allows for lower operating pressure and higher capacity when needed.

REAR BUMPER



DOT certified rear under ride bumper with high visibility reflective tape and rubber docking bumpers.

WEB WINCHES



Web winches can be located on either side. Used to secure loads and objects on the trailer.

COLOR CODED HOSES



Color coded air hoses allow for easy trouble shooting and maintenance.

WHEEL OPTIONS



All Globe trailers come with standard HUB piloted disc wheels. Wheels are also available in all Aluminum or Outer Aluminum.

LOCKABLE TOOL BOX



Optional Lockable Tool Box Mounted Underside of Main Deck, 24" x 24" x 48" Steel, can be located on either side.

WIDE TURN SIGNALS



Optional wide turn indicators available.

FEATURES & BENEFITS



DECKING OPTIONS



Oak: Standard.

Apitong: Best strength to weight ratios of natural woods.


Rumber: Composite which is impervious to fluids, mud, oil and UV rays.

HEAD RACK




Optional detachable steel bulkhead, 48" high with optional work lights.

STEMCO WHEEL WARRANTY



5 year wheel end warranty. Guardian wheel seals, Pro-Torq spindle nuts and Sentinel hub caps.

RUB RAIL



2 ½" rolled formed steel. 6" Structural Channel @ 6.5 lbs/ft, 5/16" Thick Stake Pockets 1 5/8" x 3 ½" x ¼", 24" O/C, ¼" x 3" Rub rail.

COLOR OPTIONS



Globe Trailers can powder coat to the color of your choice.

LIGHTING SYSTEM



All Lighting is LED and mounted in rubber grommets to DOT standards.

POLYURETHANE VS RUBBER BUSHING



Reduced Maintenance	Increased Maintenance	
Increased Trailer Lifetime	Needs Replacement	
Increased Trailer Performance	Reduces Trailer Performance	
Weather Resistant	Damaged from Weather	



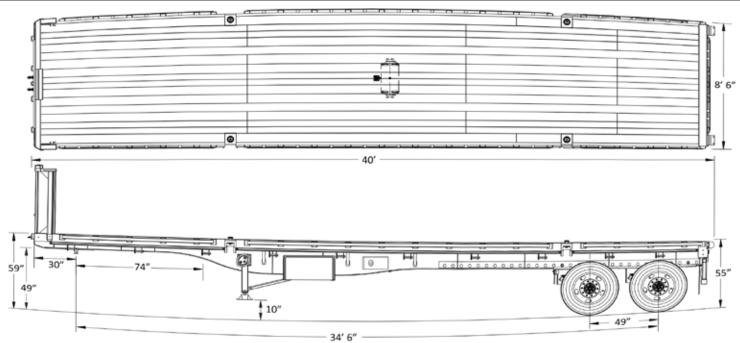
All Globe Trailers are 100% powder coat finished. The entire process takes place at Globe's manufacturing facility. This eliminates the possibility of contamination occurring in transit between process phases. The process starts with sandblasting the trailer to near white, preheating the trailer steel in a dedicated, gas fired oven to optimum bonding temperature and applying an electrostatically charged zinc rich primer. The trailer then goes back in the oven to allow the primer to bond. After the primer has bonded, a top coat chosen from one of Globe Trailers' 188 color options is applied before once more going back in the oven to cure. The result is a durable, easily cleaned finish that protects the trailer from corrosion and ensures a long service life.





FLAT BED, 40 TON

40FB287649



Trailer Model: GTFF402-40

Overall	Overall	5th Wheel	Front Deck	Rear Deck	Swing	Ground
Length	Width	Height	Height	Height	Clearance	Clearance
40'	8′ 6″	49" (Unloaded)	59"	55"	74"	

Main Deck				
Main Beam	100 KSI flanges and webs.			
Centers	42"			
Side Rails	6" @ 6.5# Structural Channel			
Crossmembers	4" Jr. I-Beam on 12" Center			
Stake Pockets	24" Center, both sides, front & rear, with rubrails			
Decking/Flooring				
Main Decking	1 %" Apitong Flooring			
Electrical				
Lights	LED Plus 2 - Rear Strobes			
Connector	7 Way Connector			
Tires & Rims				
Tires	11R x 22.5 "H"			
Rims	8.25 x 22.5 Hub Piloted Steel			
Finish				
Sandblast & Powder Coat				
Mud Flaps & Reflective Tape				
Options				
Wide Turn Indicators				
Head Rack, Removable				
Sliding Winch track road side, with straps.				
Steel underbody mount Tool Box				
	Twist Locks: 1 for 20'			

Axles, Suspension, & Running Gear				
# of Axles	2			
Axle Spacing	49"			
Axle Capacity	25,000lbs			
Brakes	16 ½" x 7" - 25K			
ABS	2S1M			
Axle 1	Fixed Type 30/30 NON ABS			
Axle 2	Fixed Type 30/30 ABS			
Tandem air ride sliding suspension, with manual dump valve				
2-Speed Landing Gear.				
King Pin and Swing Clearance				
King Pin Style	Fixed			
King Pin Setting	30"			
Swing Clearance	74"			
5th Wheel Height	49"			
King Pin	2"Heavy Duty			
Dealer:				

Aylos Suspension & Bunning Co