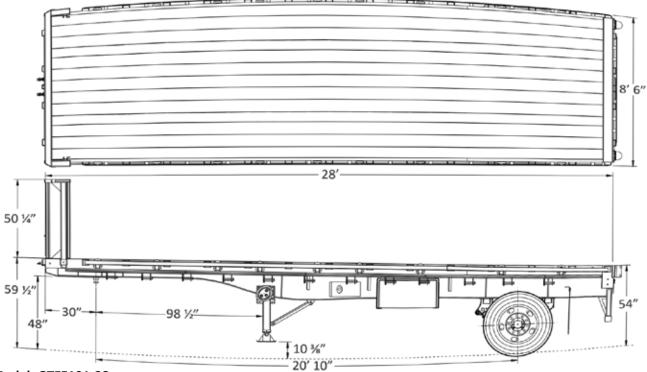




FLAT BED, 10 TON 10FB531242



Trailer Model: GTFF101-28 Weight: 8920 ± lbs

| Overall Length | Overall Width | 5th Wheel Height | Front Deck Height | Rear Deck Height | Ground Clearance |
|----------------|---------------|------------------|-------------------|------------------|------------------|
| 28′ | 8' 6" | 48" (Unloaded) | 59 ½" | 54" | 10 3⁄8″ |

| | Main Deck | Axles, Suspension, & Running Gear | | | |
|------------------|---|-----------------------------------|---|--|--|
| Main Beam | 100 KSI flanges and webs. | # of Axles | 1 | | |
| Centers | 44" Standard | Axle Capacity | 25,000lbs | | |
| Side Rails | 6" Channel | Brakes | 16 ½" x 7" - 25K | | |
| Crossmembers | 4" Jr. I-Beams | ABS | 2S1M | | |
| D-Rings | Rings 9 Each Side | | Axle 1Fixed Type 30/30 ABSSpring Ride Suspension. | | |
| Spacing | | | 2-Speed Landing Gear. | | |
| Stake Pockets | | | King Pin & Swing Clearance | | |
| Head Rack (Ren | novable) | King Pin Style | Fixed | | |
| <u>-</u> | 12 Driver side with straps | King Pin Setting | 30" | | |
| Tool Box - Unde | • | Swing Clearance | 98 1⁄2″ | | |
| | · · · · · · · · · · · · · · · · · · · | 5th Wheel Height | 48″ | | |
| Decking/Flooring | | King Pin | 2" Heavy Duty | | |
| Main Decking | 1ain Decking 1 ³ / ₈ " (apitong flooring) | | Finish | | |
| | Electrical | Sandblast & Powder Coat | | | |
| Lights | LED Plus 2 - Rear Strobes | Mud Flaps & Reflective Tape | | | |
| Connector | onnector 7 Way SAE Connector | | Dealer: | | |
| | Tires & Rims | | | | |
| Tires | 11R x 22.5 "H" | | | | |
| Rims | 8.25 x 22.5 Hub Piloted Steel | | | | |

Globe Trailers | 3101 59th Ave Drive East, Bradenton, Florida 34203 1-800-800-3484 | www.globetrailers.com | sales@globetrailers.com

FLAT BED, 10 TON

FEATURES & BENEFITS



HIGH QUALITY STEEL



Steel ensures the designed camber is retained, and allows for a longer product service life.

LOCKABLE TOOL BOX



Optional Lockable Tool Box Mounted Underside of Main Deck, 24" x 24" x 48" Steel, can be located on either side.

WHEEL OPTIONS



All Globe trailers come with standard HUB piloted disc wheels. Wheels are also available in all Aluminum or Outer Aluminum.

STEMCO WHEEL WARRANTY



5 year wheel end warranty. Guardian wheel seals, Pro-Torq spindle nuts and Sentinel hub caps.

LIGHTING SYSTEM



All Lighting is LED and mounted in rubber grommets to DOT standards.

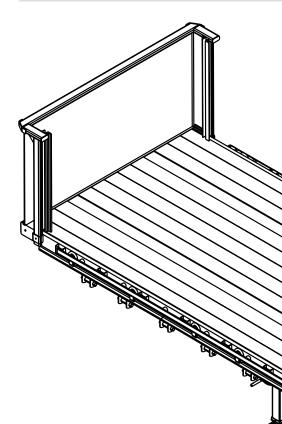
SUSPENSION



Heavy Duty tandem suspension.



2 speed Landing Gear, allows for 160,000 lbs static load.



COLOR OPTIONS



Globe Trailers can powder coat to the color of your choice

WEB WINCHES



Web winches can be located on either side. Used to secure loads and objects on the trailer.

FEATURES & BENEFITS



COLOR CODED HOSES



Oak: Standard. Apitong: Best strength to weight ratios of natural woods. Rumber: Composite which is impervious to fluids, mud, oil and UV rays.

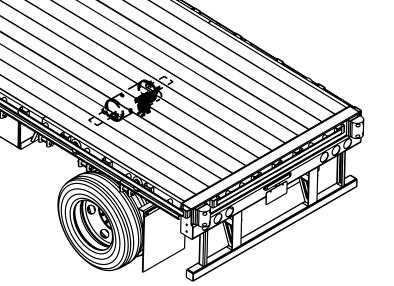


Color coded air hoses allow for easy trouble shooting and maintenance.

RUB RAIL



2 ½" rolled formed steel. 6" Structural Channel @ 6.5 lbs/ft, 5/16" Thick Stake Pockets 1 5/8" x 3 ½" x ¼", 24" O/C, ¼" x 3" Rub rail.



POLYURETHANE VS RUBBER BUSHING



Weather Resistant

Damaged from Weather



All Globe Trailers are 100% powder coat finished. The entire process takes place at Globe's manufacturing facility. This eliminates the possibility of contamination occurring in transit between process phases. The process starts with sandblasting the trailer to near white, preheating the trailer steel in a dedicated, gas fired oven to optimum bonding temperature and applying an electrostatically charged zinc rich primer. The trailer then goes back in the oven to allow the primer to bond. After the primer has bonded, a top coat chosen from one of Globe Trailers' 188 color options is applied before once more going back in the oven to cure. The result is a durable, easily cleaned finish that protects the trailer from corrosion and ensures a long service life.