







PRD-00577665 A.1



# LOWBOY, 40 TON, GG 3 AXLE, DETACHABLE NON GROUND BEARING,

MAXIMUM PAYLOAD 80,000 LBS



### **FEATURES & BENEFITS**




### **HIGH QUALITY STEEL**



Constructed with T-1 100K PSI yield strength Steel. The High Tensile Steel ensures the designed camber is retained, and allows for a longer product service life.

### **ADDED SECURITY**



Globe Trailers air lock with safety bar and spring extended pin ensures that the gooseneck locking pin will remain secured even if air pressure is lost.

#### **AIR BAGS**



30K pound rated large diameter air bags are standard. This allows for lower operating pressure and higher capacity when needed.

### 20" DECK HEIGHT



With a standard deck height of 20", Globe Trailers have lower overall height, which allows taller loads to be hauled.

### **LIGHTING SYSTEM**



All Lighting is LED and mounted in rubber grommets to DOT standards.

### **STEMCO WHEEL WARRANTY**



5 year wheel end warranty. Guardian wheel seals, Pro-Torq spindle nuts and Sentinel hub caps.

### **UPPER TRANSITION RAMPS**



Adjustable sliding transition ramps with wood covering for traction.

Ramps are removable.

### **MULTI POSITION RIDE HEIGHT**



Multi Position Ride Height options.
Makes adjustments for various 5th
wheel heights easy and allows for
larger ground clearance or lower
deck height.

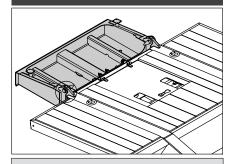
### **CENTRALLY LOCATED FITTINGS**



Air, electric and hydraulic (when applicable) fittings are all centrally located at the base of the gooseneck inside a bolster. This makes for quick and easy connect and disconnect.

The fittings are protected from possible contact with equipment being loaded or unloaded.

### 36" FLIP BOX & SET UP



Flip box length options are available to achieve longer swing clearances when needed for longer truck frames or when coupling to single or multi-axle jeeps.

### **FEATURES & BENEFITS**



### **COLOR OPTIONS**



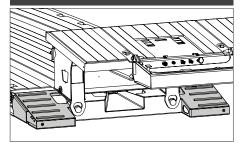
Globe Trailers can powder coat to the color of your choice

### **COLOR CODED HOSES**



Color coded air hoses allow for easy trouble shooting and maintenance.

### **INTEGRATED FRONT RAMPS**



Low profile built-in integrated deck ramps.

#### **WARRANTY**



Globe Trailer's 10 year structural warranty on all lowboys is the best in the industry. Most competitors offer only a 5 year warranty. This shows how committed Globe Trailers is to it's customers.

### **DECKING OPTIONS**



Oak: Standard.

Apitong: Best strength to weight ratios of natural woods.

Rumber: Composite which is impervious to fluids, mud, oil and UV rays.

### **WIDE LOAD**



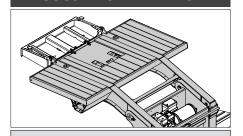
Premium aluminum with reflective material for high visibility.

### **PULLOUT OUTRIGGERS**



Heavy duty, lightweight aluminum pullout outriggers.

### **GOOSENECK WITH DECK**



Full Deck Over Neck

### **POLYURETHANE VS RUBBER BUSHING**



| Reduced Maintenance           | Increased Maintenance       |
|-------------------------------|-----------------------------|
| Increased Trailer Lifetime    | Needs Replacement           |
| Increased Trailer Performance | Reduces Trailer Performance |
| Weather Resistant             | Damaged from Weather        |



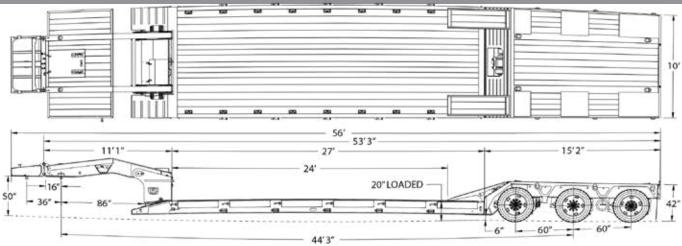
All Globe Trailers are 100% powder coat finished. The entire process takes place at Globe's manufacturing facility. This eliminates the possibility of contamination occurring in transit between process phases. The process starts with sandblasting the trailer to near white, preheating the trailer steel in a dedicated, gas fired oven to optimum bonding temperature and applying an electrostatically charged zinc rich primer. The trailer then goes back in the oven to allow the primer to bond. After the primer has bonded, a top coat chosen from one of Globe Trailers' 188 color options is applied before once more going back in the oven to cure. The result is a durable, easily cleaned finish that protects the trailer from corrosion and ensures a long service life.





## **LOWBOY, 40 TON**

40LB577665



Trailer Model: GTBN352-48-24-HGG

Weight: Apx.: 28630 ± lbs

Main Beam

| Overall | Overall | Gooseneck | Lower Deck | Lower Deck | Rear Deck | Rear Deck | Ground    |
|---------|---------|-----------|------------|------------|-----------|-----------|-----------|
| Length  | Width   | Length    | Length     | Height     | Length    | Height    | Clearance |
| 56′     | 10'     | 11′ 1″    | 24'        | 20" loaded | 15′ 2″    | 42"       |           |

| Centers   | 60"   |  |  |  |
|---|---|--|--|--|
| Side Rails  | 14" T-1 Steel                                     |  |  |  |
| Crossmembers  | 10" & 4"  |  |  |  |
| Spacing   | 12"   |  |  |  |
| D-Rings   | Pull Up style in main deck, inside of side flange |  |  |  |
| Outriggers  | 30" Aluminum Pull Out                             |  |  |  |
| Front Ramps   | Integrated  |  |  |  |
| Concentrated Load   | 80,000 lbs in 12'                                 |  |  |  |
| Rear Deck   |   |  |  |  |
| Riser   | 90° Rear Bridge Ramp                              |  |  |  |
| Rear Well Style   | Level - Flush Across Rear Deck                    |  |  |  |
| # of D-Rings  | 3 Each Side                                       |  |  |  |
| (4) large d-rings added to top of rear deck on main beams; (2) at front (2) at rear |   |  |  |  |
| Decking/Flooring  |   |  |  |  |
| Main Decking  | 1.75" Apitong Full Width                          |  |  |  |
| Wheel Covers  | Steel Covered D-Plate                             |  |  |  |
| Well Decking  | Apitong   |  |  |  |
| Electrical  |   |  |  |  |
| Lights  | LED Plus 2 - Rear Strobes                         |  |  |  |
| Connector   | 7 Way Connector                                   |  |  |  |
| Safety Night Light Package w/ Battery   |   |  |  |  |
| Tires & Rims  |   |  |  |  |
| Tires   | 255/70R x 22.5 "H"                                |  |  |  |
| Rims  | 8.25 x 22.5 Hub Piloted All Aluminum              |  |  |  |
|   |   |  |  |  |

**Main Deck** 

14" T-1 Steel

| 20 1044C4 13  | 72 72                | , |  |  |  |  |  |
|---|----------------------|---|--|--|--|--|--|
| Axles, Suspension, & Running Gear                       |                      |   |  |  |  |  |  |
| # of Axles  | 3                    |   |  |  |  |  |  |
| Axle Spacing  | 60"                  |   |  |  |  |  |  |
| Axle Capacity   | 25,000 lbs           |   |  |  |  |  |  |
| Brakes  | 16 ½" x 7" - 25K     |   |  |  |  |  |  |
| ABS   | 4S2M                 |   |  |  |  |  |  |
| Axle 1  | Fixed Type 30/30 ABS |   |  |  |  |  |  |
| Axle 2  | Fixed Type 30/30 ABS |   |  |  |  |  |  |
| Super Lift Type 30 Non-ABS                              |                      |   |  |  |  |  |  |
| Air Ride Suspension - 25K, Auto Dump                    |                      |   |  |  |  |  |  |
|   | Gooseneck            |   |  |  |  |  |  |
| King Pin Style  | Removable            |   |  |  |  |  |  |
| King Pin Setting  | 16"                  |   |  |  |  |  |  |
| Swing Clearance   | 86"                  |   |  |  |  |  |  |
| 5th Wheel Height  | 50"                  |   |  |  |  |  |  |
| King Pin  | 2"                   |   |  |  |  |  |  |
| Ride Height   | 5-Position           |   |  |  |  |  |  |
| Full Deck Over Neck, 36" Flip Box & Set Up              |                      |   |  |  |  |  |  |
| 36" Flip Box & Set Up                                   |                      |   |  |  |  |  |  |
|   | Hydraulics           |   |  |  |  |  |  |
| Wet Line Kit - Wing Nut Connection                      |                      |   |  |  |  |  |  |
| Hydraulic connections to operate winch need to be in    |                      |   |  |  |  |  |  |
| bolster on driver's side. Supply 10ft hydraulic "jumper |                      |   |  |  |  |  |  |
| lines"  |                      |   |  |  |  |  |  |
|   | Finish               |   |  |  |  |  |  |
| Sandblast & Powder Coat                                 |                      |   |  |  |  |  |  |
| Mud Flaps & Reflective Tape                             |                      |   |  |  |  |  |  |
| Flag Holders  |                      |   |  |  |  |  |  |

Dealer: