







PRD: 00591361 A.1



TAG-A-LONG, 25 TON 3 AXLE, MAXIMUM PAYLOAD 50,000 LBS



FEATURES & BENEFITS



HIGH QUALITY STEEL



Constructed with T-1 100K PSI yield strength Steel. The High Tensile Steel ensures the designed camber is retained, and allows for a longer product service life.

WHEEL OPTIONS



All Globe trailers come with standard HUB piloted disc wheels. Wheels are also available in all Aluminum or Outer Aluminum.

TIE DOWNS



D-rings on each side of the deck make it easier to secure loads to the trailer.

LANDING GEAR



2 speed Landing Gear, allows for 160,000 lbs static load.

LIGHTING SYSTEM



All Lighting is LED and mounted in rubber grommets to DOT standards.

COLOR OPTIONS



Globe Trailers can powder coat to the color of your choice.

BEAVER TAIL



The Beavertail is an angled extension on the rear frame. This makes rear loading more convenient.

HYDRAULIC RAMPS



Hydraulic ramp upgrade available for easier use.

POWER PACK




Power pack option for rear hydraulic ramps.

SUSPENSION



Heavy Duty tandem suspension.

TOOL BOX




Lockable tool box with anti theft provisions available.

FEATURES & BENEFITS



DECKING OPTIONS



Oak: Standard.
Apitong: Best strength to weight ratios of natural woods.
Rumber: Composite which is impervious to fluids, mud, oil and UV rays.

LIFT AXLE



Lift Axle distributes the load carrying capacity on the other axles, also increases the tire & axle life over wear & tear. Keep lifted in unloaded, and grounded in loaded conditions.

COLOR CODED HOSES



Color coded air hoses allow for easy trouble shooting and maintenance.

WARRANTY




Globe Trailer's 5 year structural warranty on all lowboys is the best in the industry. Most competitors offer only a 5 year warranty. This shows how committed Globe Trailers is to it's customers.

HEAVY DUTY PINTLE EYE



3" Pintle eye, with 4 adjustable height positions, with 2 heavy duty safety chains and grab hooks.

STEMCO WHEEL WARRANTY



5 year wheel end warranty. Guardian wheel seals, Pro-Torq spindle nuts and Sentinel hub caps.

POLYURETHANE VS RUBBER BUSHING



Reduced Maintenance	Increased Maintenance
Increased Trailer Lifetime	Needs Replacement
Increased Trailer Performance	Reduces Trailer Performance
Weather Resistant	Damaged from Weather



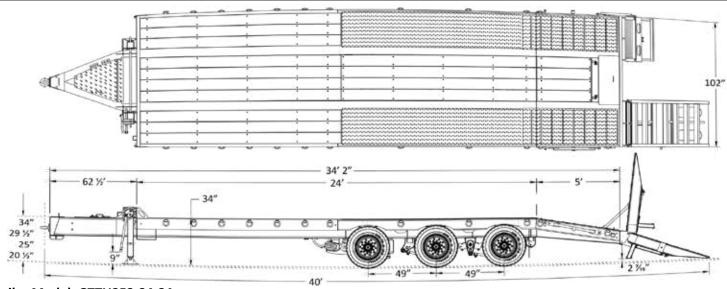
All Globe Trailers are 100% powder coat finished. The entire process takes place at Globe's manufacturing facility. This eliminates the possibility of contamination occurring in transit between process phases. The process starts with sandblasting the trailer to near white, preheating the trailer steel in a dedicated, gas fired oven to optimum bonding temperature and applying an electrostatically charged zinc rich primer. The trailer then goes back in the oven to allow the primer to bond. After the primer has bonded, a top coat chosen from one of Globe Trailers' 188 color options is applied before once more going back in the oven to cure. The result is a durable, easily cleaned finish that protects the trailer from corrosion and ensures a long service life.





TAG-A-LONG, 25 TON

25TA591361



Trailer Model: GTTU253-34-24 Weight: Apx. ____ ± lbs

Overall Length	Overall Width	Deck Length	Deck Height	Drawbar Length
34′ 2″	102"	24'	34" LOADED	62 ½"

	Frame		
Main Beam	14 x 8 @ 43#		
Main Beam Centers	39"		
Side Rails	10" Channel		
Crossmembers	6" IB		
Spacing	12"		
Bumper	10" Channel		
Header	8" Channel		
# of D-Rings	12 Ea Side		
Drawbar			
Tool Box	Lockable w/ Steel Grating		
Hitch Type	3" Pintle Hitch		
Safety Chains with Hooks			
	Beavertail & Ramps		
Beavertail 60"			
Rear Ramps 36" x 60"			
Hydraulic Ramps			
Cleated			
Electrical			
Lights	LED S/T/T Only		
Connector	7 Way Connector		
Decking/Flooring			
Main Decking	1.75", Apitong Full Width		
Beavertail Flooring	Steel Covered S-Plate w/Grousers		

3			
49"			
25,000 lbs			
12 ¼" x 7 ½" - 25K			
2S1M			
Super Lift Type 30 Non-ABS			
Fixed Type 30/30 Non-ABS			
Fixed Type 30/30 ABS			
Axle 1 - Air Ride			
Axle 2 & 3 - Spring Ride 25K			
Dual 2-Speed 50K Drop Leg Jacks - 17"			
Tires & Rims			
235/75R x 17.5 "H"			
6.75 X 17.5 Hub Outer Aluminum			
Hydraulics			
Self Contained			
Electric/Hydraulic w/ Charge Kit			
Finish			
Sandblast and Powder Coat			
Mud Flaps & Reflective Tape			

Dealer: